Product data sheet

Specification





Soft starter, Altistart 480, 790A, 208 to 690V AC, control supply 110 to 230V AC

ATS480C79Y

Product availability: Stock - Normally stocked in distribution

Price*: 9,200.99 USD

Main

Range of Product	Altivar Soft Starter ATS480
Product or Component Type	Soft starter
product destination	Asynchronous motors
Product Specific Application	Process and infrastructures
Device short name	ATS480
Phase	3 phase
Utilisation category	AC-3A AC-53A
Ue power supply voltage	208690 V - 1510 %
power supply frequency	5060 Hz - 2020 %
[le] rated operational current	Normal duty 790.0 A 104 °F (40 °C))
rated current in heavy duty	660.0 A at 104 °F (40 °C) heavy duty
Torque control	True
IP Degree of Protection	IP00
Motor power kW	220.0 kW 230 V in the motor supply line normal duty 400.0 kW 400 V in the motor supply line normal duty 355.0 kW 400 V in the motor supply line heavy duty 500.0 kW 440 V in the motor supply line normal duty 400.0 kW 440 V in the motor supply line heavy duty 500.0 kW 500 V in the motor supply line normal duty 500.0 kW 525 V in the motor supply line normal duty 710.0 kW 660 V in the motor supply line normal duty 630.0 kW 660 V in the motor supply line heavy duty 710.0 kW 690 V in the motor supply line heavy duty 355.0 kW 690 V in the motor delta terminals normal duty 315.0 kW 230 V to the motor delta terminals heavy duty 630.0 kW 400 V to the motor delta terminals normal duty
Maximum Horse Power Rating	250.0 hp 208 V normal duty 200.0 hp 208 V heavy duty 300.0 hp 230 V normal duty 250.0 hp 230 V heavy duty 600.0 hp 460 V normal duty 500.0 hp 460 V heavy duty 800.0 hp 575 V normal duty 600.0 hp 575 V heavy duty
Option card	Communication module Profibus DP V1 Communication module PROFINET Communication module Modbus TCP/EtherNet/IP Communication module CANopen daisy chain Communication module CANopen Sub-D Communication module CANopen open style

Price is "List Price" and may be subject to a trade discount – check with your local distributor or retailer for actual price.

Complementary

Complementary	
Device connection	In the motor supply line To the motor delta terminals
[Us] control circuit voltage	110230 V AC 50/60 Hz - 1510 %
Apparent power	0.2 kVA
Integrated motor overload protection	True
motor thermal protection class	Class 10E
Protection type	Phase failure line Integrated thermal protection motor Thermal protection starter Current overload motor Underload motor Excessive starting time, locked rotor motor Motor phase loss motor Line supply phase loss line Line supply phase loss motor Thermal protection motor
current limiting %In (5 x le maximum)	150700 %
[In] Rated current pwr loss specifctn	790.0 A
Power loss static current independent	25.0 W
Power loss per device current dependent	2517.0 W
Standards	IEC 60947-4-2 UL 60947-4-2 IEC 60664-1
Product Certifications	CE cULus CCC UKCA RCM EAC DNV ABS BV CCS
marking	CE CCC UKCA EAC RCM CULus
[Uc] control circuit voltage	24 V DC
Discrete input number	4
Discrete input type	STOP) logic inputs, 3500 Ohm RUN) logic inputs, 3500 Ohm DI3) programmable as logic input, 3500 Ohm DI4) programmable as logic input, 3500 Ohm
Input compatibility	STOP discrete input level 1 PLC IEC 61131-2 RUN discrete input level 1 PLC IEC 61131-2 DI3 discrete input level 1 PLC IEC 61131-2 DI4 discrete input level 1 PLC IEC 61131-2
Discrete input logic	Programmable digital input < 5 V
Relay output number	3
Relay output type	Relay outputs R1A 1 NO Relay outputs R1B 1 NO Relay outputs RIC NO/NC programmable
Minimum switching current	100 mA 12 V DC relay outputs

Data format 8 bits, configurable odd, even or no parity Type of polarization No impedance Modbus serial Number of addresses 0227 Modbus serial Method of access Slave Modbus serial External bypass control Pre-heating Smoke extraction Multi-motor cascade Second motor set User management Ports and services hardening Security event logging Cybersecure firmware update Single direction Display screen available True Operating position Vertical +/- 10 degree Height 35.04 in (890.0 mm)		
Discrete output number 2 Discrete output type DO1) programmable digital output <= 30 V DO2) programmable digital output <= 30 V DO2) programmable digital output <= 30 V Output compatibility Open collector level 1 PLC IEC 65A-68 Analogue input number 1 Analogue input type A11/PTC PTC/Pt 100 temperature probe PTC3 PTC/Pt 100 temperature pro	Maximum switching current	
Discrete output type DO1) programmable digital output <= 30 V DQ2) programmable digital output <= 30 V Output compatibility Open collector level 1 PLC IEC 65A-68 Analogue input number 1 Analogue input type A11/PTC PTC/Pt 100 temperature probe PTC2 PTC/Pt 100 temperature probe PTC3 PTC/PtC3		
DQ2) programmable digital output <= 30 V Output compatibility Open collector level 1 PLC IEC 85A-68 Analogue input number Analogue input type Al1/PTC PTC/Pt 100 temperature probe PTC2 PTC/Pt 100 temperature probe PTC3 PTC/Pt 100 temperature probe PTC3 PTC/Pt 100 temperature probe Analogue output number Analogue output type Current output AQ1 020 mA or 010 V 500 Ohm Communication Port Protocol Modbus serial Connector Type 1 RJ45 Communication data link Serial Physical interface 2-wire RS 485 Transmission Rate 1200256000 bit/s Transmission frame RTU Data format 8 bits, configurable odd, even or no parity Type of polarization No impedance Modbus serial Method of access Slave Modbus serial Function Available External bypass control Pre-heating Socurity event logging Cybersecure firmware update Single direction Display screen available True Operating position Vertical +/- 10 degree Height 35.04 in (890.0 mm) Width 30.3 in (770.0 mm) Dopth 13.0 in (329.0 mm)	Discrete output number	2
Analogue input number Analogue input type Alt/PTC PTC/Pt 100 temperature probe PTC2 PTC/Pt 100 temperature probe PTC3 PTC/Pt 100 temperature probe PTC3 PTC/Pt 100 temperature probe PTC3 PTC/Pt 100 temperature probe Analogue output type Current output AQ1 020 mA or 010 V 500 Ohm Communication Port Protocol Modbus serial Connector Type 1 R.l45 Communication data link Serial Physical interface 2-wire RS 485 Transmission Rate 1200256000 bit/s Transmission frame RTU Data format 8 bits, configurable odd, even or no parity Type of polarization No impedance Modbus serial Method of access Slave Modbus serial Function Available External bypass control Pre-heating Smoke extraction Multi-motor cascade Second motor set User management Ports and services hardening Security event logging Cybersecure firmware update Single direction Display screen available True Operating position Vertical +/- 10 degree Height 35.04 in (890.0 mm) Width 30.3 in (770.0 mm) Depth 13.0 in (329.0 mm)	Discrete output type	
Analogue input type Al I/PTC PTC/Pt 100 temperature probe PTC3 PTC/Pt 100 temperature probe Analogue output type Current output AQ1 020 mA or 010 V 500 Ohm Communication Port Protocol Modbus serial Connector Type 1 R.445 Communication data link Serial Physical interface 2-wire RS 485 Transmission Rate 1200256000 bit/s Transmission frame RTU Data format 8 bits, configurable odd, even or no parity Type of polarization No impedance Modbus serial Number of addresses 0227 Modbus serial Method of access Slave Modbus serial Function Available External bypass control Pre-heating Smoke extraction Multi-motor cascade Second motor set User management Ports and services hardening Security event logging Cybersecure limmware update Single direction Vertical +/- 10 degree Height 35.04 in (890.0 mm) Width 30.3 in (770.0 mm) Depth 13.0 in (329.0 mm)	Output compatibility	Open collector level 1 PLC IEC 65A-68
PTC2 PTC/Pt 100 temperature probe PTC3 PTC/Pt 100 temperature probe PTC3 PTC/Pt 100 temperature probe PTC3 PTC/Pt 100 temperature probe Analogue output type Current output AQ1 020 mA or 010 V 500 Ohm Communication Port Protocol Modbus serial Connector Type 1 RJ45 Communication data link Serial Physical interface 2-wire RS 485 Transmission Rate 1200256000 bit/s Transmission frame RTU Data format 8 bits, configurable odd, even or no parity Type of polarization No impedance Modbus serial Method of access Slave Modbus serial Method of access Slave Modbus serial External bypass control Pre-heating Smoke extraction Multi-motor cascade Second motor set User management Ports and services bardening Security event logging Cybersecure firmware update Single direction Display screen available True Operating position Vertical +/- 10 degree Height 30.03 in (770.0 mm) Depth 13.0 in (329.0 mm)	Analogue input number	1
Analogue output type Current output AQ1 020 mA or 010 V 500 Ohm Communication Port Protocol Modbus serial Connector Type 1 RJ45 Communication data link Serial Physical interface 2-wire RS 485 Transmission Rate 1200256000 bit/s Transmission frame RTU Data format 8 bits, configurable odd, even or no parity Type of polarization No impedance Modbus serial Number of addresses 0227 Modbus serial External bypass control Pre-heating Smoke extraction Multi-motor cascade Second motor set User management Ports and services hardening Security event logging Cybersecure firmware update Single direction Display screen available True Operating position Vertical +/- 10 degree Height 35.04 in (890.0 mm) Width 30.3 in (770.0 mm) Depth 13.0 in (329.0 mm)	Analogue input type	PTC2 PTC/Pt 100 temperature probe
Communication Port Protocol Modbus serial Connector Type 1 RJ45 Communication data link Serial Physical interface 2-wire RS 485 Transmission Rate 1200256000 bit/s Transmission frame RTU Data format 8 bits, configurable odd, even or no parity Type of polarization No impedance Modbus serial Number of addresses 0227 Modbus serial Method of access Slave Modbus serial Function Available External bypass control Pre-heating Smoke extraction Multi-motor cascade Second motor set User management Ports and services hardening Security event logging Cybersecure firmware update Single direction Display screen available True Operating position Vertical +/- 10 degree Height 35.04 in (890.0 mm) Width 30.3 in (770.0 mm) Depth 13.0 in (329.0 mm)	Analogue output number	1
Connector Type 1 RJ45 Communication data link Serial Physical interface 2-wire RS 485 Transmission Rate 1200256000 bit/s Transmission frame RTU Data format 8 bits, configurable odd, even or no parity Type of polarization No impedance Modbus serial Number of addresses 0227 Modbus serial Method of access Slave Modbus serial Function Available External bypass control Pre-heating Smoke extraction Multi-motor cascade Second motor set User management Ports and services hardening Security event logging Cybersecure firmware update Single direction Display screen available True Operating position Vertical +/- 10 degree Height 35.04 in (890.0 mm) Width 30.3 in (770.0 mm) Depth 13.0 in (329.0 mm)	Analogue output type	Current output AQ1 020 mA or 010 V 500 Ohm
Communication data link Serial Physical interface 2-wire RS 485 Transmission Rate 1200256000 bit/s Transmission frame RTU Data format 8 bits, configurable odd, even or no parity Type of polarization No impedance Modbus serial Number of addresses 0227 Modbus serial Method of access Slave Modbus serial External bypass control Pre-heating Smoke extraction Multi-motor cascade Second motor set User management Ports and services hardening Security event logging Cybersecure firmware update Single direction Display screen available True Operating position Vertical +/- 10 degree Height 35.04 in (890.0 mm) Width Depth 13.0 in (329.0 mm)	Communication Port Protocol	Modbus serial
Physical interface 2-wire RS 485 Transmission Rate 1200256000 bit/s Transmission frame RTU Data format 8 bits, configurable odd, even or no parity Type of polarization No impedance Modbus serial Number of addresses 0227 Modbus serial Method of access Slave Modbus serial Function Available External bypass control Pre-heating Smoke extraction Multi-motor cascade Second motor set User management Ports and services hardening Security event logging Cybersecure firmware update Single direction Display screen available True Operating position Vertical +/- 10 degree Height 35.04 in (890.0 mm) Width 30.3 in (770.0 mm) Depth 13.0 in (329.0 mm)	Connector Type	1 RJ45
Transmission Rate 1200256000 bit/s Transmission frame RTU Data format 8 bits, configurable odd, even or no parity Type of polarization No impedance Modbus serial Number of addresses 0227 Modbus serial Method of access Slave Modbus serial Function Available External bypass control Pre-heating Smoke extraction Multi-motor cascade Second motor set User management Ports and services hardening Security event logging Cybersecure firmware update Single direction Display screen available True Operating position Vertical +/- 10 degree Height 35.04 in (890.0 mm) Width 30.3 in (770.0 mm) Depth 13.0 in (329.0 mm)	Communication data link	Serial
Transmission frame RTU Data format 8 bits, configurable odd, even or no parity Type of polarization No impedance Modbus serial Number of addresses 0227 Modbus serial Method of access Slave Modbus serial Function Available External bypass control Pre-heating Smoke extraction Multi-motor cascade Second motor set User management Ports and services hardening Security event logging Cybersecure firmware update Single direction Display screen available True Operating position Vertical +/- 10 degree Height 35.04 in (890.0 mm) Width 30.3 in (770.0 mm) Depth 13.0 in (329.0 mm)	Physical interface	2-wire RS 485
Data format 8 bits, configurable odd, even or no parity Type of polarization No impedance Modbus serial Number of addresses 0227 Modbus serial Method of access Slave Modbus serial External bypass control Pre-heating Smoke extraction Multi-motor cascade Second motor set User management Ports and services hardening Security event logging Cybersecure firmware update Single direction Display screen available True Operating position Vertical +/- 10 degree Height 30.3 in (770.0 mm) Depth 13.0 in (329.0 mm)	Transmission Rate	1200256000 bit/s
Type of polarization No impedance Modbus serial Number of addresses 0227 Modbus serial Method of access Slave Modbus serial Function Available External bypass control Pre-heating Smoke extraction Multi-motor cascade Second motor set User management Ports and services hardening Security event logging Cybersecure firmware update Single direction Display screen available True Operating position Vertical +/- 10 degree Height 35.04 in (890.0 mm) Width 30.3 in (770.0 mm) Depth 13.0 in (329.0 mm)	Transmission frame	RTU
Number of addresses 0227 Modbus serial Method of access Slave Modbus serial External bypass control Pre-heating Smoke extraction Multi-motor cascade Second motor set User management Ports and services hardening Security event logging Cybersecure firmware update Single direction Display screen available True Operating position Vertical +/- 10 degree Height 35.04 in (890.0 mm) Width 30.3 in (770.0 mm) Depth 13.0 in (329.0 mm)	Data format	8 bits, configurable odd, even or no parity
Method of access Slave Modbus serial External bypass control Pre-heating Smoke extraction Multi-motor cascade Second motor set User management Ports and services hardening Security event logging Cybersecure firmware update Single direction Display screen available True Operating position Vertical +/- 10 degree Height 35.04 in (890.0 mm) Width 13.0 in (329.0 mm)	Type of polarization	No impedance Modbus serial
Function Available External bypass control Pre-heating Smoke extraction Multi-motor cascade Second motor set User management Ports and services hardening Security event logging Cybersecure firmware update Single direction Display screen available True Operating position Vertical +/- 10 degree Height 35.04 in (890.0 mm) Width 30.3 in (770.0 mm) Depth 13.0 in (329.0 mm)	Number of addresses	0227 Modbus serial
Pre-heating Smoke extraction Multi-motor cascade Second motor set User management Ports and services hardening Security event logging Cybersecure firmware update Single direction Display screen available True Operating position Vertical +/- 10 degree Height 35.04 in (890.0 mm) Width 30.3 in (770.0 mm) Depth 13.0 in (329.0 mm)	Method of access	Slave Modbus serial
Smoke extraction Multi-motor cascade Second motor set User management Ports and services hardening Security event logging Cybersecure firmware update Single direction Display screen available True Operating position Vertical +/- 10 degree Height 35.04 in (890.0 mm) Width 30.3 in (770.0 mm) Depth 13.0 in (329.0 mm)	Function Available	
Multi-motor cascade Second motor set User management Ports and services hardening Security event logging Cybersecure firmware update Single direction Display screen available True Operating position Vertical +/- 10 degree Height 35.04 in (890.0 mm) Width 30.3 in (770.0 mm) Depth 13.0 in (329.0 mm)		· · · · · · · · · · · · · · · · · · ·
Second motor set User management Ports and services hardening Security event logging Cybersecure firmware update Single direction Display screen available True Operating position Vertical +/- 10 degree Height 35.04 in (890.0 mm) Width 30.3 in (770.0 mm) Depth 13.0 in (329.0 mm)		
User management Ports and services hardening Security event logging Cybersecure firmware update Single direction Display screen available True Operating position Vertical +/- 10 degree Height 35.04 in (890.0 mm) Width 30.3 in (770.0 mm) Depth 13.0 in (329.0 mm)		
Ports and services hardening Security event logging Cybersecure firmware update Single direction Display screen available True Operating position Vertical +/- 10 degree Height 35.04 in (890.0 mm) Width 30.3 in (770.0 mm) Depth 13.0 in (329.0 mm)		
Security event logging Cybersecure firmware update Single direction Display screen available True Operating position Vertical +/- 10 degree Height 35.04 in (890.0 mm) Width 30.3 in (770.0 mm) Depth 13.0 in (329.0 mm)		· · · · · · · · · · · · · · · · · · ·
Cybersecure firmware update Single direction Display screen available True Operating position Vertical +/- 10 degree Height 35.04 in (890.0 mm) Width 30.3 in (770.0 mm) Depth 13.0 in (329.0 mm)		· · · · · · · · · · · · · · · · · · ·
Single direction		
Operating position Vertical +/- 10 degree Height 35.04 in (890.0 mm) Width 30.3 in (770.0 mm) Depth 13.0 in (329.0 mm)		
Height 35.04 in (890.0 mm) Width 30.3 in (770.0 mm) Depth 13.0 in (329.0 mm)	Display screen available	True
Width 30.3 in (770.0 mm) Depth 13.0 in (329.0 mm)	Operating position	Vertical +/- 10 degree
Depth 13.0 in (329.0 mm)	Height	35.04 in (890.0 mm)
	Width	30.3 in (770.0 mm)
Net Weight 253.5 lb(US) (115.0 kg)	Depth	13.0 in (329.0 mm)
	Net Weight	253.5 lb(US) (115.0 kg)

Environment

Electromagnetic compatibility	Conducted and radiated emissions level A IEC 60947-4-2 Conducted and radiated emissions with bypass level B IEC 60947-4-2 Damped oscillating waves level 3 IEC 61000-4-12 Electrostatic discharge level 3 IEC 61000-4-11 Immunity to electrical transients level 4 IEC 61000-4-4 Immunity to radiated radio-electrical interference level 3 IEC 61000-4-3 Voltage/current impulse level 3 IEC 61000-4-5	
Pollution degree	Level 3	_
[Uimp] rated impulse withstand voltage	6 kV	_

[Ui] Rated Insulation Voltage	690 V
Environmental class (during operation)	Class 3C3 according to IEC 60721-3-3 Class 3S2 according to IEC 60721-3-3
Relative humidity	095 % without condensation or dripping water IEC 60068-2-3
Ambient air temperature for operation	104140 °F (4060 °C) with current derating of 2 % per °C) 5104 °F (-1540 °C) without derating)
Ambient Air Temperature for Storage	-13158 °F (-2570 °C)
Operating altitude	<= 3280.84 ft (1000 m) without derating > 3280.8413123.36 ft (> 10004000 m) with current derating 1 % per 100 m
Maximum deflection under vibratory load (during operation)	1.5 mm at 213 Hz
Maximum deflection under vibratory load (during storage)	1.75 mm at 29 Hz
Maximum deflection under vibratory load (during transport)	1.75 mm at 29 Hz
Maximum acceleration under vibrational stress (during operation)	10 m/s² at 13200 Hz
Maximum acceleration under vibratory load (during storage)	15 m/s² at 200500 Hz 10 m/s² at 9200 Hz
Maximum acceleration under vibratory load (during transport)	15 m/s² at 200500 Hz 10 m/s² at 9200 Hz
Maximum acceleration under shock impact (during operation)	150 m/s² at 11 ms
Maximum acceleration under shock load (during storage)	100 m/s² at 11 ms
Maximum acceleration under shock load (during transport)	100 m/s ² at 11 ms

Ordering and shipping details

Category	US1CP1G22588
Discount Schedule	CP1G
GTIN	3606481089175
Returnability	Yes
Country of origin	FR

Packing Units

Unit Type of Package 1	PCE
Number of Units in Package 1	1
Package 1 Height	23.2 in (59.0 cm)
Package 1 Width	37.4 in (95.0 cm)
Package 1 Length	40.6 in (103.0 cm)
Package 1 Weight	297.6 lb(US) (135.0 kg)



Green PremiumTM **label** is Schneider Electric's commitment to delivering products with best-inclass environmental performance. Green Premium promises compliance with the latest regulations, transparency on environmental impacts, as well as circular and low-CO₂ products.

Guide to assessing product sustainability is a white paper that clarifies global eco-label standards and how to interpret environmental declarations.

Learn more about Green Premium >

Guide to assess a product's sustainability >





Transparency RoHS/REACh

Resource performance



Upgraded Components Available

Well-being performance



Mercury Free



Rohs Exemption Information

Yes

Certifications & Standards

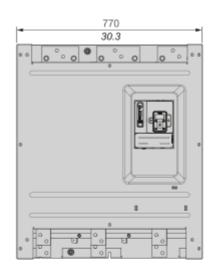
Reach Regulation	REACh Declaration
Eu Rohs Directive	Pro-active compliance (Product out of EU RoHS legal scope)
China Rohs Regulation	China RoHS declaration
Environmental Disclosure	Product Environmental Profile
Weee	The product must be disposed on European Union markets following specific waste collection and never end up in rubbish bins.
Circularity Profile	End of Life Information
California Proposition 65	WARNING: This product can expose you to chemicals including: Lead and lead compounds, which is known to the State of California to cause cancer and birth defects or other reproductive harm. For more information go to www.P65Warnings.ca.gov

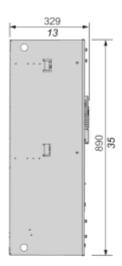
Dimensions Drawings

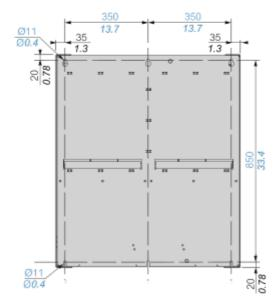
Dimensions

Front, Side and Rear View



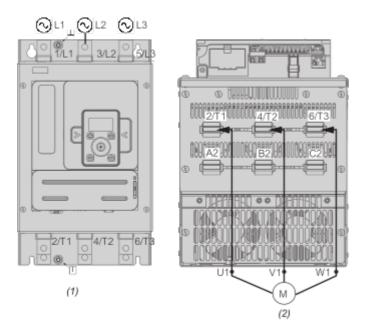






Connections and Schema

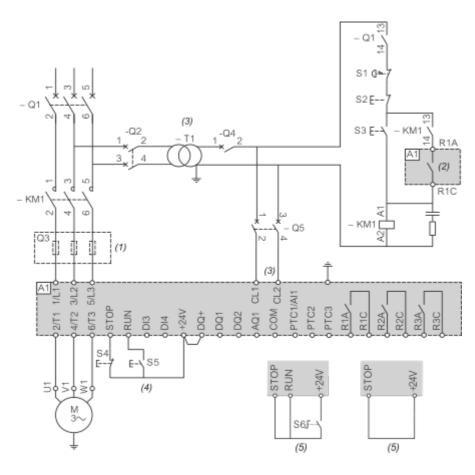
Power Connections



(1): Mains side(2): Motor side

1/L1, 3/L2, 5/L3 : Mains supply inputs 2/T1, 4/T2, 6/T3 : Outputs to motor A2, B2, C2 : Soft starter bypass

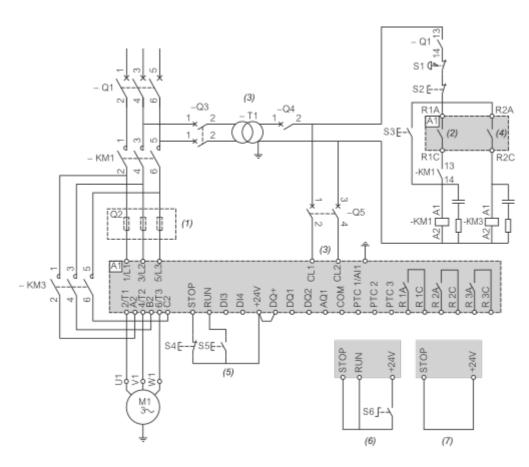
Connection in line, with line contactor, no bypass, type 1 or 2 coordination, non-reversing, 2-wire or 3-wire control



- (1): Installation of additional fast-acting fuses to upgrade to type 2 coordination according to IEC 60947–4–2.
- (2): Take into account the electrical characteristics of the relays (Control Terminal Characteristics).
- (3) : The transformer must supply 110...230 VAC +10% 15%, 50/60Hz.
- (4): RUN and STOP Management (3-wire control).
- (5): RUN and STOP Management (2-wire control).

Product data sheet

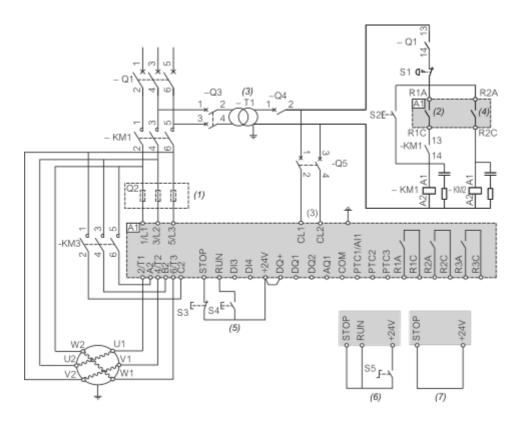
Connection in line, with line and bypass contactor, freewheel or controlled stop, type 1 or 2 coordination, non reversing, 2-wire or 3-wire



- (1): Installation of additional fast-acting fuses to upgrade to type 2 coordination according to IEC 60947-4-2.
- (2): Take into account the electrical characteristics of the relays (Control Terminal Characteristics).
- (3): The transformer must supply 110...230 VAC +10% 15%, 50/60Hz.
- (4): Take into account the electrical characteristics of the relays, especially when connecting to high rating contactor (Control Terminal Characteristics).
- (5): RUN and STOP Management (3-wire control).
- (6): RUN and STOP Management (2-wire control).
- (7): PC or PLC control

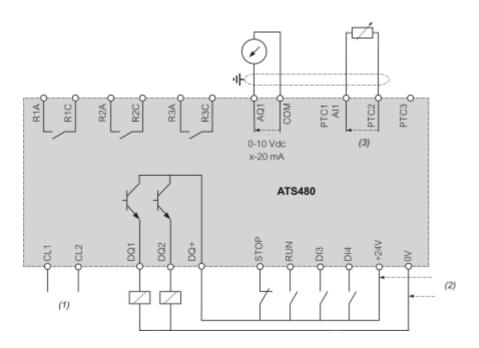
Jun 28, 2024

Connection inside the delta, with line and bypass contactor, type 1 and 2 coordination, non reversing, 2 wire or 3 wire



- (1): Installation of additional fast-acting fuses to upgrade to type 2 coordination according to IEC 60947–4–2.
- (2): Take into account the electrical characteristics of the relays (Control Terminal Characteristics).
- (3): The transformer must supply 110...230 VAC +10% 15%, 50/60Hz.
- (4): Take into account the electrical characteristics of the relays, especially when connecting to high rating contactor (Control Terminal Characteristics).
- (5): RUN and STOP Management (3-wire control).
- (6): RUN and STOP Management (2-wire control).
- (7): PC or PLC control

Control block wiring diagram



(1): Control power supply 110-230 VAC

(2) : External supply 24 VDC(3) : 2 Wires PTC/PT100

R1A, R1C, R3A, R3C : Sequence relay

R2A, R2C : End of start

STOP, RUN, DI3, DI4 : Digital inputs

AQ1: Analogue output

PTC1/AI1, PTC2, PTC3: PTC or PT100 connection

DQ1, DQ2, DQ+ : Digital outputs

Mounting and Clearance

Mounting Position

